

# NUTRISON PROTEIN INTENSE



# **INTENSIVE CARE SPECIALIST**



# **INTRODUCING NUTRISON PROTEIN INTENSE**

The first and only whole protein tube feed with a high protein level that fully meets International Critical Care Guidelines<sup>1-5</sup>



Whole Protein

Formulated to meet the latest international nutritional guidelines for critically ill patients with elevated protein needs<sup>1-4</sup>



#### Unique P4 Protein Blend

Contains the unique P4 protein blend which is aligned with the latest international nutritional recommendations on protein quality<sup>6</sup>, amino acid requirements<sup>7</sup> and has proven supportive tolerance benefits<sup>8-13</sup>



Scientifically Proven

Scientifically proven to meet protein targets in ICU without over feeding calories<sup>14</sup>



### FORMULATED FOR FIRST LINE USE TO MEET THE NUTRITIONAL NEEDS OF CRITICAL CARE PATIENTS

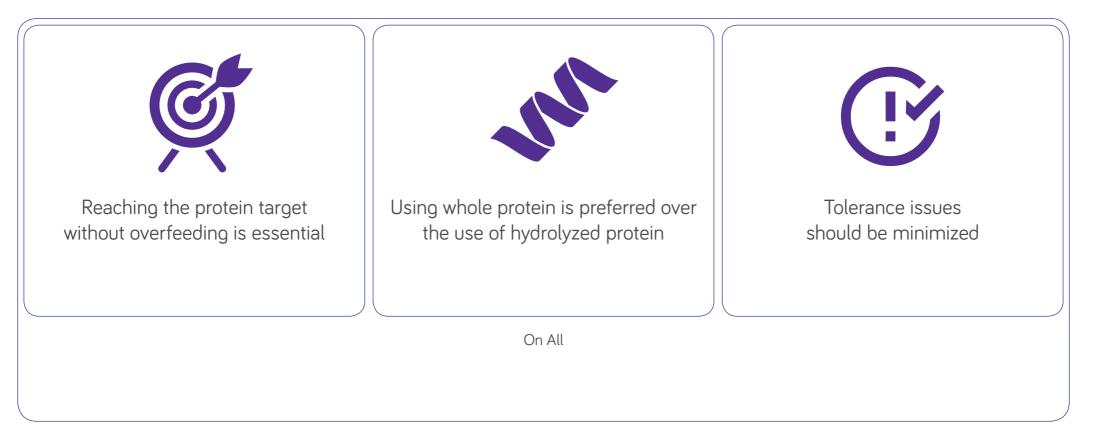
# NUTRISON PROTEIN INTENSE

**Nutritional overview** 

	Volume:	1000 ml	
	Energy:	1260 kcal	Moderate energy to prevent overfeeding calories
Protein Intense 1.26 marter	Protein:	100 g (En32%)	Higher protein to energy ratio in line with International Critical Care Guidelines <sup>1-5</sup>
	Carbohydrates:	104 g (En33%)	Low total energy percentage of carbohydrates contribution to prevent overfeeding glucose <sup>5</sup>
	Fat:	49 g (En35%)	Meets general international recommendations for fat intake <sup>6,7</sup>
	Fish Oils:	500 mg	Levels as recommended for general health to prevent deficiency <sup>6</sup> and deemed suitable for routine use in critically ill patients <sup>1-5</sup>
	Fibre:	Fibre Free	In line with critical care recommendations <sup>13</sup>
	Osmolality:	340 mOsmol/kg	Low osmolality to support gastro- intestinal tolerance <sup>8</sup>
	Osmolarity:	275 mOsmol/l	Low osmolarity to support gastro- intestinal tolerance
1000m 500ml	l		<b>IFE-TRANSFORMING NUTRITION</b>

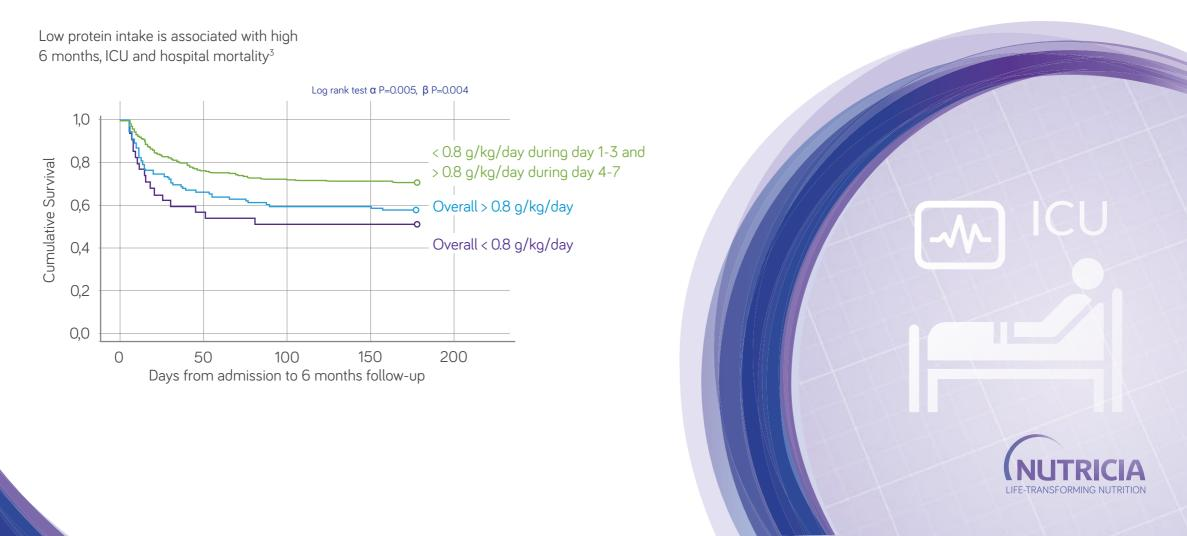
# NUTRITIONAL INTERVENTION IN THE ICU SETTING CAN HAVE A MAJOR IMPACT ON SURVIVAL AND RECOVERY

Do you agree with the statements below or do you have any questions relating to the statements?





### PROTEIN IS THE MOST IMPORTANT MACRONUTRIENT FOR MAINTAINING LEAN BODY MASS AND HAS BEEN SHOWN TO IMPACT MORTALITY<sup>1,2</sup>



LIFE-TRANSFORMING NUTRITION

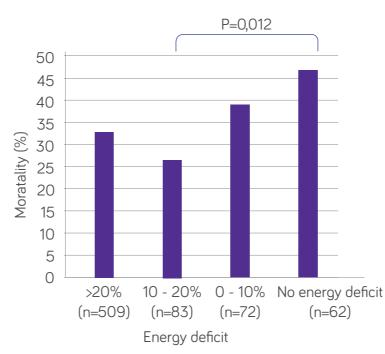
### INTERNATIONAL CRITICAL CARE GUIDELINES AND RECOMMENDATIONS FOR PROTEIN TARGETS<sup>1-4</sup>

Guidelines	Protein Target
<b>SCCM/ ASPEN</b> Guidelines for the Provision and Assessment of Nutrition Support Therapy in the Adult Critically Ill Patient 2016 <sup>1</sup>	1.2-2.0 g/kg BW/d
<b>ESPEN</b> guideline on clinical nutrition in the intensive care unit 2018 <sup>2</sup>	1.3 g/kg BW/d
Nutrition therapy for critically ill patients across the <b>Asia-Pacific</b> and <b>Middle East regions 2018</b> <sup>3</sup>	1.2-2.2 g/kg BW/ d
Summary Points and Consensus Recommendations from the International Protein Summit 2017 <sup>4</sup>	> 1.2 g/kg BW/d

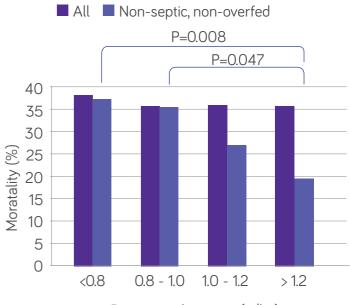
# THE PROVISION OF PROTEIN IS MORE CLOSELY LINKED TO POSITIVE OUTCOMES THAN PROVISION OF TOTAL ENERGY<sup>1</sup>

- Current consensus is to provide adequate protein intake as a primary goal<sup>2</sup>.
- In non-septic critically ill patients, early high protein intake was associated with lower mortality. However early energy overfeeding was associated with higher mortality<sup>3</sup>.
- In patients who are not septic and not overfed, a higher protein intake (>1.2g/kg) is associated with statistically significant lower hospital mortality<sup>3</sup>.

Hospital mortality for cumulative deficit over the first 4 days of ICU stay for non-septic patients (n=726; P=0,053). Reference is the measured resting energy expenditure of the patient.



Hospital mortality for all patients per protein intake group and for all non-septic and non-overfed patients per protein intake group.




Protein intake group (g/kg)

\*Adapted from reference 3



# NUTRITIONAL INTERVENTION IN THE ICU SETTING CAN HAVE A MAJOR IMPACT ON SURVIVAL AND RECOVERY

Do you agree with the statements below or do you have any questions relating to the statements?





LIFE-TRANSFORMING NUTRITION

# KEY INTERNATIONAL GUIDELINES RECOMMEND TO START FEEDING WITH WHOLE PROTEIN ENTERAL FEEDS<sup>1-4</sup>

Guidelines	Protein Nature
<b>SCCM/ ASPEN</b> Guidelines for the Provision and Assessment of Nutrition Support Therapy in the Adult Critically Ill Patient 2016 <sup>1</sup>	"Based on expert consensus, we suggest using a standard <b>polymeric formula</b> when initiating EN in the ICU setting."
<b>ESPEN</b> Guideline on Enteral Nutrition: Intensive Care 2006 <sup>2*</sup>	<b>"Whole protein</b> formulae are appropriate in most patients because no clinical advantage of peptide based formulae could be shown."
<b>The Canadian Critical Care Nutrition Guidelines in 2013</b> : An Update on Current Recommendations and Implementation Strategies <sup>3</sup>	"When initiating enteral feeds, the use of <b>whole protein</b> formulas (polymeric) should be considered."
Nutrition therapy for critically ill patients across the <b>Asia-Pacific</b> and Middle East regions 2018 <sup>4</sup>	"Standardized high-protein <b>polymeric formulas</b> , comprising whole proteins as opposed to peptides are the preferred choice for most patients receiving nutrition therapy in the ICU."

\*2018 ESPEN guidelines don't present a recommendation for protein nature, which means no change for the recommendation from 2006

www.criticalcarenutrition.com

# THERE IS NO BENEFIT TO USING A HYDROLYSED ENTERAL FEED OVER A WHOLE PROTEIN FORMULA ACCORDING TO RESEARCH

The Canadian Critical Care Nutrition Guidelines in 2013, updated in 2015 conducted a meta-analysis which concluded the following:


Invited Review	ALLARDOR THE SERVICE AND IMPACTOR DE VERAL NUMBER ALLARDOR DE VERAL NUMBER	
The Canadian Critical Care Nutrition Guidelines in 2013: An Update on Current Recommendations and Implementation Strategies	Nutrition in Clinical Practice Volume 29 Number 1 February 2014 29-43 © 2013 American Society for Parenteral and Enteral Nutrition DOI: 10.1177/084533613510948 nepsægepub.com hosted at	
Canadian Clinical Practice Guidelines		١

Level 1 study: if all of the following are fulfilled: concealed randomization, blinded outcome adjudication and an intention to treat analysis. Level 2 study: If any one of the above characteristics are unfulfilled.



# NUTRITIONAL INTERVENTION IN THE ICU SETTING CAN HAVE A MAJOR IMPACT ON SURVIVAL AND RECOVERY

Do you agree with the statements below or do you have any questions relating to the statements?

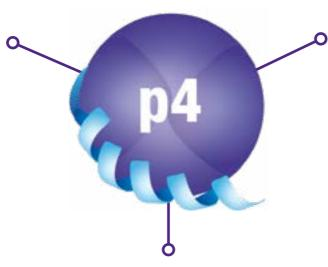




### P4 IS A UNIQUE WHOLE PROTEIN BLEND CONTAINING A MIXTURE OF BOTH ANIMAL & VEGETABLE PROTEINS

#### Proven Tolerance Benefits<sup>1-7</sup>

P4 is a very well tolerated whole protein blend developed to optimize protein intake.



#### High Quality

A combination of 4 different protein sources with an amino acid pattern that complies with the WHO/FAO/UNU guidelines.<sup>8</sup>

#### Fully matches Nutritional Guidelines and Recommendations

P4 is a whole protein blend used as part of Nutrison Protein Intense to fully match current international nutritional guidelines for critically ill patients<sup>9-12</sup>



NUTRISON PROTEIN INTENSE

# NUTRISON PROTEIN INTENSE



THE FIRST AND ONLY WHOLE PROTEIN TUBE FEED WITH A HIGH PROTEIN LEVEL THAT FULLY MEETS INTERNATIONAL CRITICAL CARE GUIDELINES<sup>1-5</sup>



# WHAT IS NUTRISON PROTEIN INTENSE?

The first and only whole protein tube feed with a high protein level that fully meets International Critical Care Guidelines<sup>1-5</sup>



Whole Protein

Formulated to meet the latest international nutritional guidelines for critically ill patients with elevated protein needs<sup>1-4</sup>



#### Unique P4 Protein Blend

Contains the unique P4 protein blend which is aligned with the latest international nutritional recommendations on protein quality<sup>6</sup>, amino acid requirements<sup>7</sup> and has proven supportive tolerance benefits<sup>8-13</sup>



Scientifically Proven

Scientifically proven to meet protein targets in ICU without over feeding calories<sup>14</sup>



LIFE-TRANSFORMING NUTRITION

### KEY INTERNATIONAL GUIDELINES RECOMMEND TO START FEEDING WITH WHOLE PROTEIN ENTERAL FEEDS


Guidelines	Protein Nature	
<b>SCCM/ ASPEN</b> Guidelines for the Provision and Assessment of Nutrition Support Therapy in the Adult Critically Ill Patient 2016 <sup>1</sup>	"Based on expert consensus, we suggest using a standard <b>polymeric formula</b> when initiating EN in the ICU setting."	
<b>ESPEN</b> Guideline on Enteral Nutrition: Intensive Care 2006 <sup>2*</sup>	<b>"Whole protein</b> formulae are appropriate in most patients because no clinical advantage of peptide based formulae could be shown."	
<b>The Canadian Critical Care Nutrition Guidelines in 2013</b> : An Update on Current Recommendations and Implementation Strategies <sup>3</sup>	"When initiating enteral feeds, the use of <b>whole protein</b> formulas (polymeric) should be considered."	
Nutrition therapy for critically ill patients across the <b>Asia-Pacific</b> and <b>Middle East regions</b> 2018 <sup>4</sup>	"Standardized high-protein <b>polymeric formulas</b> , comprising whole proteins as opposed to peptides are the preferred choice for most patients receiving nutrition therapy in the ICU."	

\*2018 ESPEN guidelines don't present a recommendation for protein nature, which means no change for the recommendation from 2006

### P4 IS A UNIQUE WHOLE PROTEIN BLEND CONTAINING A MIXTURE OF BOTH ANIMAL & VEGETABLE PROTEINS

#### Proven Tolerance Benefits<sup>1-7</sup>

P4 is a very well tolerated whole protein blend developed to optimize protein intake.



#### High Quality

A combination of 4 different protein sources with an amino acid pattern that complies with the WHO/FAO/UNU guidelines.<sup>8</sup>

#### Fully matches Nutritional Guidelines and Recommendations

P4 is a whole protein blend used as part of Nutrison Protein Intense to fully match current international nutritional guidelines for critically ill patients<sup>9-12</sup>



P4 blend is proven to have a faster gastric emptying compared to coagulating

### P4 A WHOLE PROTEIN THAT MEETS RECOMMENDATIONS ON AMINO ACID REQUIREMENTS<sup>1</sup> AND PROTEIN QUALITY<sup>2</sup> WITH SUPPORTIVE TOLERANCE BENEFITS<sup>3-8</sup>

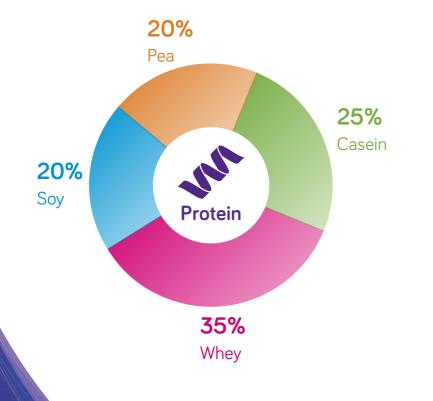
P4 contains both dairy proteins (casein and whey) and vegetable proteins (soy and pea)

Play video casein dominant tube feeds.<sup>3</sup> 20% Casein: Pea Useful for sphlanic and whole body protein synthesis.<sup>9</sup> 25% Whey: Casein Whey is a high biological value protein providing a good balance of essential amino acids 20% and is a fast digesting protein.<sup>10,11</sup> Sov Protein Pea & Soy: Pea and soy proteins are higher in some essential and non essential amino acids than dairy proteins casein and whey. Both are considered fast digesting proteins.<sup>12</sup> 35% Whey

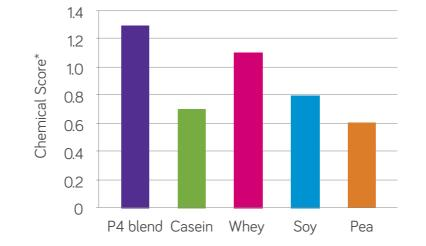


# P4, AN INTACT PROTEIN MEETS RECOMMENDATIONS ON QUALITY FROM THE INTERNATIONAL PROTEIN SUMMIT (2017)<sup>1</sup> AND AMINO ACID REQUIREMENTS FROM WHO<sup>2</sup>

P4 contains both animal proteins (casein and whey) and vegetable proteins (soy and pea)



P4 has a higher chemical score than whey protein which is considered a high quality protein<sup>1,2</sup>



The chemical score indicates good overall amino acid mix and hence the quality of a protein. Higher scores are indicative of closely referencing the WHO standards. P4, a blend of high quality proteins has a higher chemical score than individual protein sources.

\*The essential aa chemical score was calculated using the following formula: AA score= amount of aa per test Protein (mg/g) / amount of aa per protein in WHO/FAO 2007 reference pattern (g/100g) for adults



### NUTRISON PROTEIN INTENSE USES P4, A UNIQUE WHOLE PROTEIN BLEND THAT FULLY MEETS THE RECOMMENDATIONS FROM THE INTERNATIONAL PROTEIN SUMMIT (2017)<sup>1</sup>

The International Protein Summit 2017 offered expert consensus opinion on the provision of protein in the intensive care unit (ICU) to assist in closing the gaps between what is happening in clinical practice and what is recommended through guidelines by nutrition societies

"OPTIMAL DIETARY PROTEIN SHOULD CONTAIN A COMPLETE PROFILE OF AMINO ACIDS INCLUDING ALL ESSENTIAL AMINO ACIDS [AND HENCE ALSO NON ESSENTIAL AMINO ACIDS]" "IF AN ENTERAL PROTEIN PRODUCT OR MODULE IS REQUIRED TO SUPPLEMENT STANDARD EN FEEDINGS TO ACHIEVE DAILY PROTEIN GOALS, A SOURCE OF HIGH QUALITY PROTEIN (SOY, WHEY, CASEIN) SHOULD BE USED"

"SUPPLEMENTATION WITH AN INCOMPLETE PROTEIN SOURCE [IE THE LIMITING AMINO ACID] COULD LEAD TO LESS THAN OPTIMAL SKELETAL MUSCLE MASS AND FUNCTION"



# NUTRISON PROTEIN INTENSE IS SCIENTIFICALLY PROVEN TO MEET TARGETS WITHOUT OVER FEEDING CALORIES<sup>1</sup>

Study outline



#### Objective

To investigate protein and energy intake, gastrointestinal tolerance, and safety of this new polymeric very high intact-protein enteral formula compared to standard high intact-protein formula in critically ill patients.



#### Design

A randomised controlled, multi-country, multi-centre, double-blind and parallel-group study.



#### Intervention

A very high intact-protein enteral formula (10 g protein / 100 ml) or a standard high intactprotein enteral formula (6 g protein / 100 ml)

#### Population

44 adult overweight ICU patients expected to need enteral nutrition for at least 5 days.









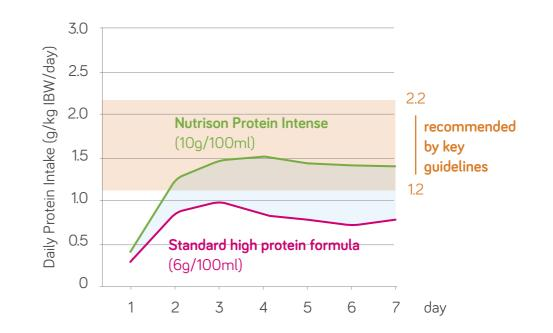
# **TRIAL RESULTS**

A very high intact-protein enteral formula is suitable as first-line nutritional treatment for critically ill patients as it offers a solution for adequate protein provision according to nutritional guidelines without overfeeding risk<sup>1</sup>

This first trial comparing a very high protein (10g/100ml) with standard high protein enteral formula (6g/100ml) based on whole proteins showed:

Meeting full protein requirements according to international guidelines and recommendations is feasible with this new polymeric high protein enteral feed:

- Higher protein intake (day 5: LS mean 1.5 vs 0.8 g/kg IBW with p < 0.001)
- Protein intake within recommended protein intake range of 1.2 2.0 g/kg BW per day
- More subjects reached protein targets of 1.5 g/kg IBW (day 5: 57% vs 0%, p<0.001)
- No statistically significant differences found in energy intake between groups
- Increased protein provision with a very high protein feed is seen in increased plasma amino acid concentrations at day 5 and from baseline (p=0.031)
- No difference between the groups in serious adverse events and no difference in gastro-intestinal tolerance.





### **ESPEN GUIDELINES 2018:**

"IT HAS BEEN OBSERVED THAT IN DAILY PRACTICE THE AMOUNT OF PROTEIN PROVIDED TO MOST ICU PATIENTS IS LESS THAN THE LOSS, AND IS RELATED TO TECHNICAL DIFFICULTIES AND COMMERCIAL PRODUCT COMPOSITION NOT ADEQUATELY ENRICHED WITH PROTEINS IN COMPARISON TO THE CALORIE CONTENT"



# THE LINK BETWEEN ICU AND THE PATIENTS RECOVERY JOURNEY: ARE WE CREATING SURVIVORS OR VICTIMS?



Evidence shows that there is a continuous improvement in overall hospital survival but over 40% of mortality at 12 month follow up occurs post ICU discharge<sup>1</sup>

Play video

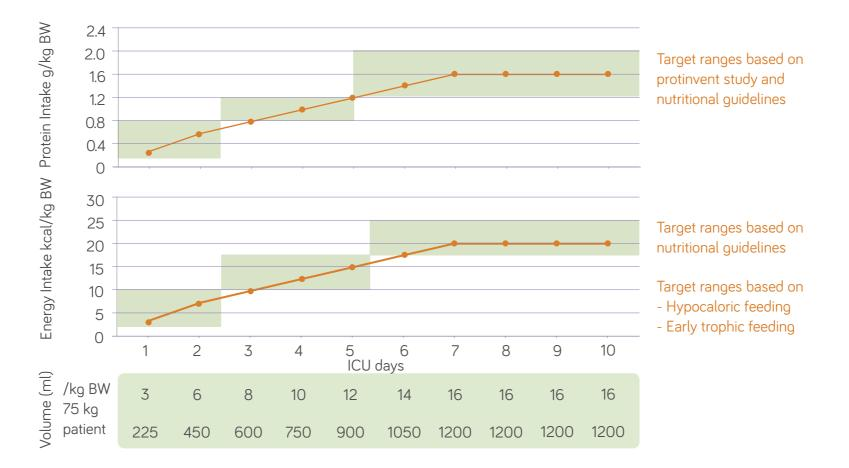
### **"WE MUST TAKE RESPONSIBILITY FOR MORE THAN JUST THE OUTCOMES IN ICU BUT WHAT HAPPENS AFTER ICU ALSO"**

# PAUL WISCHMEYER, ESPEN 2018



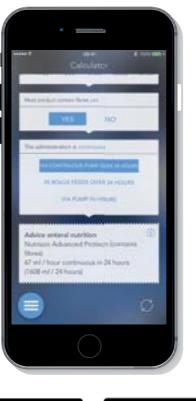
### A SUGGESTED SIMPLE FEEDING REGIMEN BASED ON THE PROTINVENT-BASED PROTOCOL<sup>1</sup>...

(Nutrison Protein Intense: 1.26 kcal/ml, 10 g protein/100 ml)





### TO PROVIDE OPTIMAL NUTRITIONAL SUPPORT FOR YOUR PATIENTS DOWNLOAD THE NUTRICALCULATOR APP NOW





We have developed the NutriCalculator in collaboration with intensive care specialists.

The NutriCalculator calculates individual protein and energy requirements to provide HCPs with the optimal enteral feeding regimen.

It uses evidence based calculation tools to support the enteral feeding advice provided.

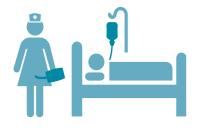
The NutriCalculator uses an algorithm that calculates the most suitable nutritional product.

The information can be either emailed or printed.



# TO PROVIDE OPTIMAL NUTRITIONAL SUPPORT FOR YOUR PATIENTS DOWNLOAD THE NUTRICALCULATOR NOW

The key benefits for HCPs using the app:



The NutriCalculator can improve clinical outcomes through optimal feeding.



It can be used as an educational tool to help drive nutritional management practice change in critical care.



It is simple and user friendly so less time is spent calculating feeding regimens.



The ultimate goal is to improve the survival of critically ill patients and to help reduce hospital costs.



## **NUTRISON PROTEIN INTENSE**

The first and only whole protein tube feed with a high protein level that fully meets International Critical Care Guidelines<sup>1-5</sup>



Whole Protein

Formulated to meet the latest international nutritional guidelines for critically ill patients with elevated protein needs<sup>1-4</sup>



#### Unique P4 Protein Blend

Contains the unique P4 protein blend which is aligned with the latest international nutritional recommendations on protein quality<sup>6</sup>, amino acid requirements<sup>7</sup> and has proven supportive tolerance benefits<sup>8-13</sup>



Scientifically Proven

Scientifically proven to meet protein targets in ICU without over feeding calories<sup>14</sup>



### FORMULATED FOR FIRST LINE USE TO MEET THE NUTRITIONAL NEEDS OF CRITICAL CARE PATIENTS

# NUTRISON PROTEIN INTENSE

Nutritional overview

	Volume:	1000 ml	
	Energy:	1260 kcal	Moderate energy to prevent overfeeding calories
	Protein:	100 g (En32%)	Higher protein to energy ratio in line with International Critical Care Guidelines <sup>1-5</sup>
	Carbohydrates:	104 g (En33%)	Low total energy percentage of carbohydrates contribution to prevent overfeeding glucose <sup>5</sup>
Armena Nutrison Protein Intense 1.26 hasht	Fat:	49 g (En35%)	Meets general international recommendations for fat intake <sup>6,7</sup>
	Fish Oils:	500 mg	Levels as recommended for general health to prevent deficiency <sup>6</sup> and deemed suitable for routine use in critically ill patients <sup>1-5</sup>
	Fibre:	Fibre Free	In line with critical care recommendations <sup>13</sup>
	Osmolality:	340 mOsmol/kg	Low osmolality to support gastro- intestinal tolerance <sup>8</sup>
	Osmolarity:	275 mOsmol/l	Low osmolarity to support gastro- intestinal tolerance
1000ml 500ml			LIFE-TRANSFORMING NUTRITION